





## Index

Coating Thickness	
Coating Thickness Meter	3
Wet Film Gauge	11
Inspection Kit	
Paint Inspection Kit	14
Dovocity	
Porosity	
Holiday Detector	28
Adhesion	
Adhesion Tester	24
Surface Profile	
Testex Replica Tape	29
Surface Roughness Comparator	32
Overface Observings	
Surface Cleanliness	
Bresle Test	35
Dust Test	38
Rust Grade Book	41
Dewpoint Meter	44





**Coating Thickness Meter** 



## **Coating Thickness Meter**

The Coating Thickness Meter will measure all coatings on metallic substrates using the magnetic induction or eddy-current principles, ensuring the correct coating thickness has been applied.



One of the most advanced portable Coating Thickness Meters on the market, incorporating all the following user functions.

Calibration. Calibrate on any blasted profile or any shape of substrate using the Calibration Foils supplied.

Calibration Memories. The calibration settings for different substrates and shapes can be stored and recalled when required.

Statistics. shows Mean, Number of Readings, Max/Min, Coefficient of Variation and Standard Deviation.

Limits. Pass and fail with audible and visual alarm.

Metric/Imperial. Select measurement units.

Batching. Measurements can be stored into batches which incorporate batch number, job number, and date and time. You can also go back to previous batches and look at the statistics and add or cancel readings.

Download. Measurements, statistics and out-of-limit readings can be downloaded to a computer either by batch number or job number into Microsoft Word or Excel using the optional PC Download Cable (CA101).

#### **Specification**

Accuracy: ±1 to 3%.

Resolution 0-1000µm/0-2000µm: 1µm (0.1mil).

Resolution 0-5.00mm: 0.01mm (0.1mil).

Resolution 0–20.0mm: 0.1mm (0.1mil).

#### Compliance

ISO 2008, ISO19840, ISO 2360, ISO 1461, ISO 2063, ASTM D7091, ASTM E376 and ASTM G12.



Supplied in an industrial foam-filled Carrying Case with Probes, set of 8 Calibration Foils and Zero Disks.

The PC Download Cable shown below is available as an optional extra.

The Calibration Certificates with traceability to UKAS are an optional extra.



C5001	Coating Thickness Meter. Inc CS301 Ferrous Probe 0–1000µm
C5002	Coating Thickness Meter. Inc CS302 Ferrous Probe 0–2000µm & 0–5.00mm
C5003	Coating Thickness Meter. Inc CS303 Ferrous Probe 1–20.0mm
C5004	Coating Thickness Meter. Inc CS304 Non-Ferrous Probe 0–1000µm
C5005	Coating Thickness Meter. Inc CS305 Non-Ferrous Probe 0–2000µm
C5006	Coating Thickness Meter. Inc CS301 Ferrous Probe & CS304 Non-Ferrous Probe 0–1000µm
C5007	Coating Thickness Meter. Inc CS302 F Probe 0–2000µm/0–5.00mm & CS304 N Probe 0–2000µm
NC101	Ferrous Probe Calibration Certificate
NC102	Non-Ferrous Probe Calibration Certificate
NC002	Calibration Foils Calibration Certificate
CA101	PC Download Cable



### **Ferrous Probes**

CS301

0-1000µm



Probe Diameter: 9mm (360mils). Working Headroom: 75mm (3").

Minimum Convex Radius: 4mm (160mils).

Minimum Concave Radius: 25mm (1").

Minimum Sample Area: 4mm (160mils).

CS302

0-2000µm & 0-5.00mm



Probe Diameter: 15mm (600mils). Working Headroom: 75mm (3").

Minimum Convex Radius: 10mm (400mils). Minimum Concave Radius: 50mm (2"). Minimum Sample Area: 10mm (400mils).

CS303

1-20.0mm



Probe Diameter: 50mm (2").

Working Headroom: 150mm (6").

Minimum Convex Radius: 100mm (4"). Minimum Concave Radius: 500mm (20"). Minimum Sample Area: 100mm (4").

CA201

0-1000µm



Probe Diameter: 9mm (360mils). Working Headroom: 40mm (1.5").

Minimum Convex Radius: 4mm (160mils). Minimum Concave Radius: 25mm (1"). Minimum Sample Area: 4mm (160mils).



### **Ferrous Probes**

Ferrous Probes for use with the Coating Thickness Meter. They will measure all non-ferromagnetic coatings on steel and iron. Example: Paint on steel. galvanising on steel, metal spray on steel and chrome on steel etc.

Accuracy: ±1 to 3%

Resolution CS301: 1µm (0.1mil). Resolution CS302: 0.01mm (0.1mil). Resolution CS303: 0.1mm (0.1mil).

The Calibration Certificate with traceability to UKAS is an optional extra.



CS301	Spare Ferrous Probe 0–1000µm (to fit C5001 & C5006 Thickness Coating Meters)
CS302	Spare Ferrous Probe 0–2000 $\mu$ m & 0–5.00mm (to fit C5002, C5007 Coating Thickness Meters)
CS303	Spare Ferrous Probe 1–20.0mm (to fit C5003 Coating Thickness Meter)
CA201	Ferrous Probe Right Angle 0–1000µm (to fit C5001 & C5006 Coating Thickness Meters)
NC101	Ferrous Probe Calibration Certificate



### **Non-Ferrous Probes**

CS304

0-1000µm



Probe Diameter: 10mm (400mils). Working Headroom: 75mm (3").

Minimum Convex Radius: 5mm (200mils).

Minimum Concave Radius: 25mm (1").

Minimum Sample Area: 5mm (200mils).

CS305

0-2000µm



Probe Diameter: 10mm (400mils). Working Headroom: 75mm (3").

Minimum Convex Radius: 5mm (200mils). Minimum Concave Radius: 25mm (1"). Minimum Sample Area: 5mm (200mils).

CA202

0-1000µm



Probe Diameter: 10mm (400mils). Working Headroom: 40mm (1.5").

Minimum Convex Radius: 5mm (200mils). Minimum Concave Radius: 25mm (1"). Minimum Sample Area: 5mm (200mils).



### **Non-Ferrous Probes**

Non-Ferrous Probes for use with the Coating Thickness Meter. They will measure all non-conductive, non-ferromagnetic coatings on conductive non-ferrous substrates. Example: Paint on aluminium, paint on stainless steel and anodising on aluminium etc.

Accuracy: ±1 to 3%.

Resolution CS304, CS305 & CA202: 1µm (0.1mil).

The Calibration Certificate with traceability to UKAS is an optional extra.



## **Ordering**

CS304	Spare Non-Ferrous Probe 0–1000µm (to fit C5004 & C5006 Coating Thickness Meters)
CS305	Spare Non-Ferrous Probe 0–2000µm (to fit C5005 & C5007 Coating Thickness Meters)
CA202	Non-Ferrous Probe Right Angle 0–1000µm (to fit C5004 & C5006 Coating Thickness Meters)

NC102 Non-Ferrous Probe Calibration Certificate



## **Calibration Foils**

Calibration Foils for calibrating the Coating Thickness Meters.

All values shown are nominal values.

Foil Accuracy: ±2%.

Supplied in packs of eight in a protective Wallet.

The Calibration Certificate with traceability to UKAS is an optional extra.



F2001	Spare Calibration Foils 0–1000μm (25, 50, 75, 125, 175, 250, 500, 750μm)
F2002	Spare Calibration Foils 0-40mils (1, 2, 3, 5, 7, 10, 20, 30mils)
F2003	Spare Calibration Foils 0–2000μm (50, 250, 500, 750, 1000, 1250, 1500, 2000μm)
F2004	Spare Calibration Foils 0-80mils (2, 10, 20, 30, 40, 50, 60, 80mils)
F2005	Spare Calibration Foils 0-5.00mm (50, 250, 500, 750, 1000, 1500, 2000, 3000µm)
F2006	Spare Calibration Foils 0-200mils (2, 10, 20, 30, 40, 60, 80, 120mils)
F2007	Spare Calibration Foils 1–20.0mm (5, 9.5, 15mm)
F2008	Spare Calibration Foils 1-800mils (200, 360, 600mils)
FV001	Calibration Foils Special Range. Select 8 values from the following: 12, 25, 37, 50, 63, 75, 100, 125, 150, 175, 190, 200, 225, 250, 275, 300, 350, 375, 500, 625, 750, 1000, 1250, 1500, 2000, 3000µm (also available in mils on request)
NC002	Calibration Foils Calibration Certificate
Z1003	Spare Zero Disk Ferrous
Z1004	Spare Zero Disk Non-Ferrous
Z1005	Spare Zero Plate Ferrous (1–20mm Coating Thickness Meter)





**Wet Film Gauge** 



### Wet Film Gauge

The Wet Film Gauge will measure the paint thickness while the coating is still wet.



Manufactured in aluminium, the Wet Film Gauge can either be kept has a record for the wet film thickness taken or cleaned in solvents and reused.

Wet film thickness measurement should be taken as soon as possible after the coating application by pressing the Wet Film Gauge onto the coated flat surface so it touches the substrate. Allow sufficient time for the coating to wet the teeth before removing the Gauge.

The coating thickness can now be observed by looking at the base of the teeth. The Coating Thickness measurement lies between the coated tooth and next uncoated tooth.

#### **Specification**

Material: Aluminium.

Number of teeth: 30

Teeth Values: 25, 50, 75, 100, 125, 150, 175, 200, 225, 250, 275, 300, 350, 400, 450, 500, 550, 600, 650, 700, 750, 900, 1000, 1150, 1250, 1400, 1500, 1650, 1800, 2000µm.

#### Compliance

ISO 2808 and ASTM D4414.



Supplied in packs of 10.



## **Ordering**

W5001 Wet Film Gauge (Aluminium) 25–2000µm (pack of 10)

NWC01 Wet Film Gauge (Aluminium) Conformance Certificate





**Paint Inspection Kit** 



## **Paint Inspection Kit**

The Paint Inspection Kit contains all the essential equipment needed for the testing of blast-cleaned steel and coating inspection using the following equipment.



Testex Replica Tape / Replica Tape Gauge. Surface Profile measurement of blast-cleaned steel.

Bresle Test. Measurement of salts and corrosion products on blast-cleaned steel.

Dust Tape Test. Assessment of the quantity and size of dust particles on blast-cleaned steel.

Dewpoint Meter. Testing for the probability of condensation on blast-cleaned steel.

Wet Film Gauge. Wet film thickness measurement of the coating.

Coating Thickness Meter. Dry film thickness measurement of the coating.

The Paint Inspection Kit is supplied with the C5001 Ferrous 0–1000µm Coating Thickness Meter. Other models of Coating Thickness Meters are available on request to cater for thicker coatings and Non-Ferrous substrates.

### Compliance

Testex Replica Tape: ISO 8503-5, ASTM D4417 and NACE SP0287.

Bresle Patch Test: ISO 8502-6 and ISO 8502-9.

Dust Tape Test: ISO 8502-3.

Dewpoint Meter: ISO 8502-4.

Wet Film Gauge: ISO 2808 and ASTM D4414.

Coating Thickness Meter: ISO 2008, ISO19840, ISO 2360, ISO 1461, ISO 2063, ASTM D7091,

ASTM E376 and ASTM G12.



Testex Replica Tape X Coarse (50 impression roll), Replica Tape Gauge and Burnishing Tool.

Bresle Patches (pack of 35), Conductivity Meter, 500ml Deionised Water, 5ml Syringe with Needle, Calibration Solution (14ml), Conditioning Solution (14ml) and 25ml Beaker.

Dust Test Tape (60m roll), Dust Test Comparator (pack of 50) and X10 Illuminated Magnifier.

Dewpoint Meter and Humidity Sensor.

Wet Film Gauge (pack of 5).

Coating Thickness Meter (C5001), Ferrous Probe, set of 8 Calibration Foils and Zero Disk.

Calibration Certificates with traceability to UKAS are an optional extra.

## **Ordering**

K3001 Paint Inspection Kit

NK002 Paint Inspection Kit Calibration Certificates





**Holiday Detector** 



## **Holiday Detector**

The Holiday Detector is a DC voltage Holiday Detector for detecting pinholes and flaws in insulated coatings on conductive substrates.

Where coatings have to provide an effective safeguard against corrosion, it is essential that any pinholes or flaws that will eventually lead to corrosion are detected at the earliest possible stage, preferably immediately after the coating application.

The test voltage is of high impedance, enabling safe testing, and does not damage or cause burn marks to the coating.

The Holiday Detector is a compact and lightweight instrument, which can easily be carried by the operator with the supplied Carry Bag.

### **Specification**

Accuracy: ±1%.

Resolution S4001: 0.01kV.

Resolution S4002 & S4003: 0.1kV.

Voltage Type: DC.

#### Compliance

ISO 29601, ISO 2746, ASTM D5162, ASTM G62, NACE SP0274, NACE SP0188 and

NACE SP0490.



Supplied in an industrial foam-filled Carrying Case with High Voltage Probe, Band Brush, 10m Earth Cable and Carry Bag.

Calibration Certificate with traceability to UKAS is an optional extra.



S4001	DC Holiday Detector 0.5–6Kv (maximum test thickness 1100µm) Inc High Voltage Handle
S4002	DC Holiday Detector 1–20Kv (maximum test thickness 3700µm) Inc High Voltage Handle
S4003	DC Holiday Detector 1–30Kv (maximum test thickness 8000μm) Inc High Voltage Handle
NS001	DC Holiday Detector Calibration Certificate
SS003	Spare Earth Cable 10m
SA004	Earth Cable 20m
SS001	Spare Band Brush
SS002	Spare High Voltage Handle



## **Broad Brushes**

Brass-filled Brushes for the testing of coatings on large flat areas using the Holiday Detector.

All Broad Brushes come complete with the connector assembly.



## **Ordering**

SA502 Broad Brush 200mm (8") SA503 Broad Brush 500mm (20")



## **Circular Brushes**

Brass-filled Circular Brushes for the testing of coatings on the internal diameter of pipes using the Holiday Detector.

All Brushes come complete with the connector assembly.



SA302	Circular Brush & Assembly 2" (51mm)
SA303	Circular Brush & Assembly 3" (76mm)
SA304	Circular Brush & Assembly 4" (102mm)
SA306	Circular Brush & Assembly 6" (152mm)
SA308	Circular Brush & Assembly 8" (203mm)
SA310	Circular Brush & Assembly 10" (254mm
SA312	Circular Brush & Assembly 12" (305mm)



# **Rolling Springs**

Phosphor Bronze Rolling Springs for the testing of coatings on the external diameter of pipes using the Holiday Detector.

All Rolling Springs require the SA490 Rolling Spring Connector. One Rolling Spring Connector can be used on multiple Rolling Springs.




SA404	Rolling Spring 4" (102mm)
SA406	Rolling Spring 6" (152mm)
SA408	Rolling Spring 8" (203mm)
SA410	Rolling Spring 10" (254mm)
SA412	Rolling Spring 12" (305mm)
SA414	Rolling Spring 14" (356mm)
SA416	Rolling Spring 16" (406mm)
SA418	Rolling Spring 18" (457mm)
SA420	Rolling Spring 20" (508mm)
SA424	Rolling Spring 24" (610mm)
SA430	Rolling Spring 30" (762mm)
SA436	Rolling Spring 36" (914mm)
SA442	Rolling Spring 42" (1067mm)
SA448	Rolling Spring 48" (1219mm)
SA490	Rolling Spring Connector



## **Extension Rods**

Insulated Extension Rods for extending the reach of the Brushes and Rolling Springs using the Holiday Detector.

Extension Rods can be connected together to make longer lengths when using Circular Brushes down long pipes.



## **Ordering**

SA002 Extension Rod 500mm (20") SA003 Extension Rod 1000mm (40")





**Adhesion Tester** 



The adhesion is measured by the tensile pull on a Dolly glued to the coating surface. The force is applied through the centre of the Dolly by a hydraulically loaded pin. This ensures an exactly central point-loading of the force.

The maximum value achieved at pull-off is recorded by a reset needle that is easily read on the large scale of the pressure gauge.

Ensures effective quality control with a non-destructive capability. To allow the specification minimum to be proven, the dolly can be removed using the heated dolly remover supplied. If necessary, the dolly can be left in place for testing during service as part of a planned maintenance programme.

### **Specification**

Pressure Gauge resolution: psi 20, Mpa 0.2.

Accuracy: ±1%FSD.

### Compliance

ISO 4624 and ISO 16276-1 and ASTM D4541.

The Right Angle version of the Adhesion Tester enables the user to test the adhesion of coatings inside pipes with a minimum diameter of 150mm (6").





Supplied in an industrial foam-filled Carrying Case with 5 Flat Dollies, Adhesive, Heated Dolly Remover, Dolly Cleaning Tool and Dolly Plug.

The Calibration Certificate with traceability to UKAS is an optional extra.



## **Ordering**

X1003	Analogue Adhesion Tester (Standard) 0–3500psi (0–25MPa)
X1004	Analogue Adhesion Tester (Right angle) 0–3500psi (0–25MPa)

NX001 Adhesion Tester Calibration Certificate

XS101 Spare Flat Dolly

XS102 Spare Turbo Fuse AdhesiveXS103 Spare Dolly Plug (pack of 5)



## **Concave Dollies**

The Adhesion Tester can test external surfaces of pipes. Because the load reacts internally within the dolly, curved surfaces of pipes can be easily tested.

To obtain a uniform tensile load, Concave Dollies machined to match the diameter under test need to be used. External diameters as small as 51mm (2").



XA201	Concave Dolly 2" (51mm)
XA202	Concave Dolly 3" (76mm)
XA203	Concave Dolly 4" (102mm)
XA204	Concave Dolly 6" (152mm)
XA205	Concave Dolly 8" (203mm)
XA206	Concave Dolly 10" (254mm)
XA207	Concave Dolly 12" (305mm)
XA208	Concave Dolly 14" (356mm)
XA209	Concave Dolly 16" (406mm)
XA210	Concave Dolly 18" (457mm)
XA211	Concave Dolly 20" (508mm)
XA212	Concave Dolly 24" (610mm)
XA213	Concave Dolly 30" (762mm)
XA214	Concave Dolly 36" (914mm



### **Convex Dollies**

The Adhesion Tester can test internal surfaces of pipes. Because the load reacts internally within the dolly, curved surfaces of pipes can be easily tested.

To obtain a uniform tensile load, Concave Dollies machined to match the diameter under test need to be used. Internal diameters as small as 152mm (6") can be tested.



XA215	Convex Dolly 6" (152mm)
XA216	Convex Dolly 8" (203mm)
XA217	Convex Dolly 10" (254mm)
XA218	Convex Dolly 12" (305mm)
XA219	Convex Dolly 14" (356mm)
XA220	Convex Dolly 16" (406mm)
XA221	Convex Dolly 18" (457mm)
XA222	Convex Dolly 20" (508mm)
XA223	Convex Dolly 24" (610mm)
XA224	Convex Dolly 30" (762mm)
XA225	Convex Dolly 36" (914mm)





**Testex Tape** 



### **Testex Tape**

A unique replica technique and a snap gauge enable accurate, blast-cleaned surface profile measurements. Testex Tape makes Surface replicas easy to obtain and produces average maximum peak-to-valley readings that ensure optimum blasting effectiveness. Replicas can be retained for future needs.



The Testex Gauge is used to measure the Testex Tape replica and determine the average maximum peak-to-valley height of the blasted profile.

### **Principle**

The replica film in the Testex Tape consists of a layer of crushable plastic microfilm coated onto a polyester substrate of a highly uniform thickness 50µm (2mil). When compressed against a hard surface, the Microfoam collapses to about 25% of its original thickness.

During compression the foam acquires an impression of the surface against which it is burnished. The highest peaks on the test surface displace the fully compressed foam and come to rest against the polyester substrate. The deepest valleys on the test surface create the highest peaks on the replica.

This method measures an average maximimum peak-to-valley profile. The anvils of the Testex Gauge flatten the replica profile slightly so that the reading equates to an average maximum value.

#### **Specification**

Testex Gauge accuracy: ±1%FSD.

Temperature: Produces accurate replicas on surface temperatures of -10 to +65°C.

Storage: Do not expose the Testex Tape to any extremes of temperature or daylight.

Shelf Life: The replica foam has no expiry date. The only degeneration is the adhesive on the Tape. We would recommend that the Tape is used within a 12-month period from date of purchase.

### Compliance

ISO 8503-5, ASTM D4417 and NACE SP0287.



The Testex Gauge is supplied in an industrial foam-filled Carrying Case with a Burnishing Tool.

The Testex Gauge Calibration Certificate with traceability to UKAS is an optional extra.



R1001	Testex Tape Coarse (50 impressions) 20–64µm (0.8–2.5mils)
R1002	Testex Tape X Coarse (50 impressions) 40–115µm (1.5–4.5mils)
R1004	Testex Gauge. Inc Burnishing Tool
NR001	Testex Gauge Calibration Certificate
NRC02	Testex Tape Conformance Certificate
RS001	Spare Burnishing Tools (pack of 10)





**Surface Roughness Comparator** 



## **Roughness Comparator**

A precision nickel Comparator plate for grit and shot-blast surface roughness comparison measurement.



When steel has been blast-cleaned, the surface consists of random irregularities with peaks and valleys that are not easily characterised. Because of this random nature, experts have recommended that the profile should be identified as either angular (where grit abrasives have been used) or dimpled (where shot abrasives have been used) and that they should be graded as fine, medium or coarse with each grade being defined by limits specified in ISO 8503.

The Roughness Comparator method is applicable to steel surfaces that have been blast-cleaned with either metallic or non-metallic abrasives to grades Sa 2½ and Sa 3.

When a mixture of shot and grit abrasives are used to blast-clean a substrate, the Grit Surface Roughness Comparator should be used.

#### **Specification**

Profile Segment 1: Grit 25µm. Shot 25µm.

Profile Segment 2: Grit 60µm. Shot 40µm.

Profile Segment 3: Grit 100µm. Shot 70µm.

Profile Segment 4: Grit 150µm. Shot 100µm.

#### Compliance

ISO 8503-1, ISO 8503-2 and ASTM D4417.



The Roughness Comparator is supplied in a protective Wallet.

A X5 Illuminated Magnifier for viewing the Comparator is available has an optional extra.



## **Ordering**

R2006 Roughness Comparator GritR2007 Roughness Comparator Shot

RA001 Illuminated Magnifier X5. Includes Carrying Case

NRC01 Roughness Comparator Conformance Certificate





**Bresle Patch Test** 



### **Bresle Patch Test**

The Bresle Test will measure water-soluble salts and corrosion products on blast-cleaned steel. These compounds are almost colourless and are localized at the lowest point of the rust pits.



If they are not removed prior to painting, chemical reactions can result in blister formation and accumulations of rust that destroy the adhesion between the substrate and the applied protective coating.

### **Specification**

Conductivity Meter Accuracy: ±2.

Conductivity Meter range: 0-1999µS/cm.

Conductivity Meter resolution: 1µS/cm.

Storage: Do not expose the Bresle Patches to any

extremes of temperature or daylight.

Shelf Life: The only degeneration on the Bresle Patches is the adhesive if exposed to extremes of temperature.

We would recommend that the Bresle Patches are used within a 12-month period from date of purchase.

### Compliance

ISO 8502-6 and ISO 8502-9.



Supplied in an industrial foam-filled Carrying Case with Bresle Patches (pack of 35), Conductivity Meter, 500ml Deionised Water 500ml, 5ml Syringe with Needle, Calibration Solution (14ml) Conditioning Solution (14ml) and 25ml Beaker.

The Conductivity Meter Calibration Certificate with traceability to UKAS is an optional extra.

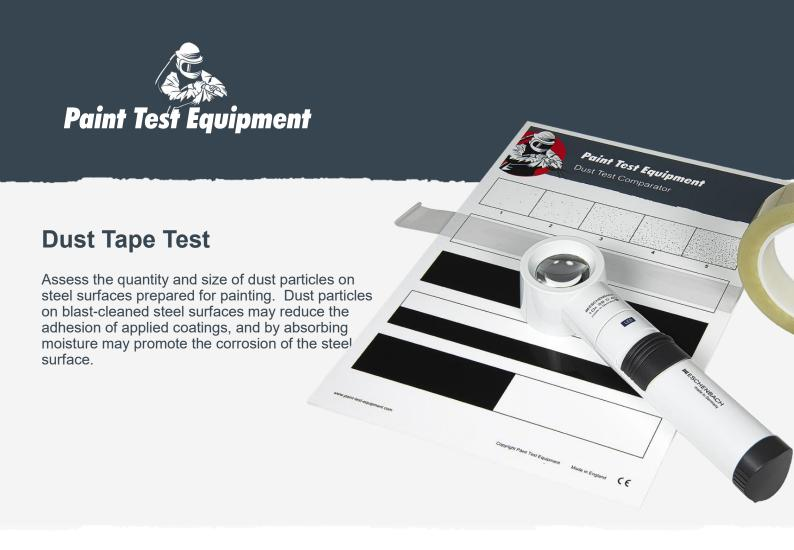


P2005	Bresle Test. Includes 35 Bresle Patches
PS002	Bresle Patches (pack of 35)
PS003	Spare Deionised Water (500ml)
PS004	Spare Syringes with Needles (pack of 10)
PS005	Spare Conductivity Meter Calibration Solution (14ml)
PS006	Spare 25ml Beakers (pack of 5)
PS007	Spare Conductivity Meter Sensor Measurement Head
PS008	Spare Conductivity Meter Conditioning Solution (14ml)
NP001	Conductivity Meter Calibration Certificate
NPC01	Conductivity Meter Calibration Solution Conformance Certificate
NPC04	Bresle Patches Conformance Certificate





**Dust Tape Test** 



Accumulation of dust particles occurs more naturally on horizontal surfaces, the interior of pipes and in structural cavities. Inspection should be carried out to ensure that such areas are adequately cleaned and free from dust particles before painting.

The Dust Test Comparator shows 5 classifications of dust particles and 4 sections of contrasting backgrounds where the Tape can be applied.

The Dust Tape Test is suitable for the assessment of dust particles retained after blast-cleaning on rust grades A, B and C.

Because of the limited elasticity of the Tape, it is not possible to penetrate into the deep pits present on blast-cleaned steel rust grade D.

#### **Specification**

Tape adhesion strength: 190nN/metre.

Tape width: 25mm (1").

Tape length: 60 metres.

Tape Storage: Do not expose the Tape to any extremes of temperature or daylight.

Tape Shelf Life: We would recommend that the Tape is used within a 12-month period from date of purchase.

### Compliance

ISO 8502-3.



Supplied in an industrial foam-filled Carrying Case with Dust Test Tape (60m roll), Dust Test Comparator and X10 Illuminated Magnifier.



## **Ordering**

P4001	Dust Tape Test.	Includes Dust Test	Tape & Dust Test Compa	arator

PS201 Spare Dust Test Tape 25mm (1"). 60m Roll

PS202 Spare Dust Test Comparator

NPC05 Dust Test Tape Conformance Certificate

NPC06 Dust Test Comparator Conformance Certificate






**Rust Grade Book** 



### **Rust Grade Book**

The Rust Grade Book specifies a series of Rust Grades and Preparation Grades of blast-cleaned steel surfaces. The various Grades are defined by written descriptions together with photographs.



The Book identifies four levels (designated as Rust Grades) of mill scale and rust that are commonly found on surfaces of uncoated erected steel and steel held in stock. It also identifies certain degrees of visual Cleanliness (designated as Preparation Grades) after surface preparation of uncoated steel surfaces and of steel surfaces after overall removal of any previous coating.

Four Rust Grades, designated A, B, C, and D respectively are specified.

There are also fourteen Preparation Grades by blast-cleaning, indicating the degree of cleaning, together with detailed descriptions of the surface appearance to the following Sa Grades.

Grade Sa 1. Light blast-cleaning.
Grade Sa 2. Thorough blast-cleaning.
Grade Sa 2½. Very thorough blast-cleaning.
Grade Sa 3. Blast-cleaning to visually clean steel.

### **Specification**

Compiled by: ISO.

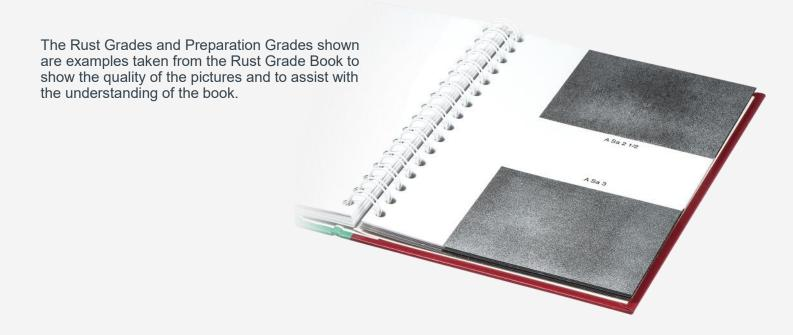
Edition: Second. 2007-05-01.

Translation: English, French, German & Swedish.

#### Compliance

ISO 8501-1






## **Ordering**

U1007 Rust Grade Book (ISO 8501-1)

NPC08 Rust Grade Book Conformance Certificate





**Dewpoint Meter** 



## **Dewpoint Meter**

The Dewpoint Meter enables testing for the estimation of the probability of condensation on a surface to be painted and establishing whether conditions are suitable for painting or not.



The steel surface temperature generally should be at least 3°C above the dew point when paints are applied. Below this temperature the Dewpoint Meter will sound an alarm and the display colour will change to warn you that the surface conditions are not suitable too paint.

Measurements of relative humidity, dew point, air temperature, Surface temperature and surface temperature proximity to dew point (delta T) are shown.

Built in infrared thermometer for surface temperature measurements.

Interchangeable Humidity Sensor allows the user to replace damaged or out-of-calibration-date Sensor.

#### **Specification**

Accuracy Humidity Sensor: 10–90% ±2%rh.

0-10/90-100% ±3%rh.

Resolution Humidity Sensor: 0.1%rh.

Resolution Temp: 0.1°C (0.2°F).

Accuracy infrared Thermometer: ±2%.

Range infrared Thermometer: -20°C to 80°C.

(-4°F to 176°F)

#### Compliance

ISO 8502-4.



Supplied in an industrial foam-filled Carrying Case with a Humidity Sensor.

The Calibration Certificates with traceability to UKAS are an optional extra.

IR Based – With 12:1 (D:S) Ratio Range -4°F to 176°F (-20°C to 80°C) Accuracy ±3.6°F (±2°C)



## **Ordering**

H4001 Dewpoint Meter 1–100%rh/-10 to 70°C (14–160°F). Inc Humidity Sensor

HS301 Spare Humidity Sensor 0–100%rh/-10 to 70°C (14 to 160°F)

NH101 Humidity Sensor Calibration Certificate

HA001 PC Download Cable

## **About Us**

Paint Test Equipment is a global leader in the manufacture of specialist test equipment specifically for the industrial painting and coating industries for the protection of steel assets from corrosion, mainly in the oil, renewables and steel construction sectors. We have over 30 years experience and extensive knowledge in delivering practical solutions in supporting our customers with world class products for corrosion prevention.

Prevention of corrosion on steel is essential to extend the asset lifetime, optimise performance and minimise downtime for expensive maintenance work. Using Paint Test Equipment products ensures that industrial coatings are applied to the highest achievable quality standards of ISO compliance.

We supply small, medium and multinational companies with the full range of technologies and innovations in our unrivalled portfolio of products for our customers to grow their business and enhance profits through cost effective corrosion management equipment.

Paint Test Equipment is committed to providing proactive and innovative solutions to meet customer requirements for the highest quality, user friendly inspection equipment. Paint Test Equipment is the partner of choice.

Paint Test Equipment reserves the right to alter specifications without prior notice.

Copyright Paint Test Equipment 2024.



www.paint-test-equipment.com

Tel: +44 (0)1260 275614 e-mail: sales@paint-test-equipment.com